

# LG-05PD4D94K-003B-B-T

## **DATA SHEET**

 SPEC. NO.
 : SZ21031302

 DATE
 : 2022/12/16

 REV.
 : A/4

Approved By: Checked By:

Prepared By: 印 增

# Version change History

	田増	2021/03/13
curve	田増	2021/03/25
arping can be	田増	2021/08/07
om "0±0.1" to	田増	2022/08/24
ssembly of the PCB surface was iation by the arties	田増	2022/12/16
	om "0±0.1" to ssembly of the CB surface was lation by the	ee bm "0±0.1" to 田增 ssembly of the PCB surface was lation by the

Part No.	LG-05PD4D94K-003B-B-T	Page	1 of 8
Part No.	LG-05PD4D94K-003D-D-1	1 4	5

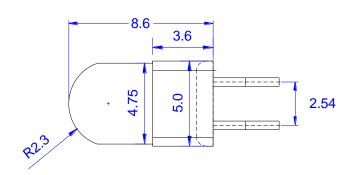


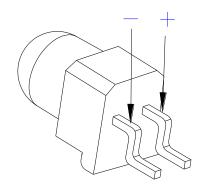


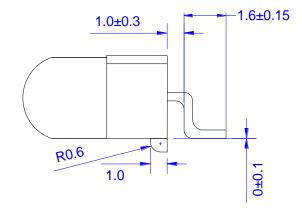
#### **Features**

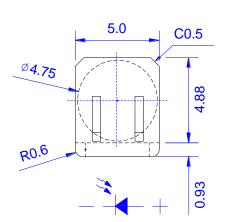
- ◆ Pb free product—RoHS compliant
- ♦ High Photo Sensitivity
- ♦ Reliable and rugged
- ♦ Long life solid state reliability
- ♦ Sensitivity angle: 40°

## Package Dimension









Part NO.	Chip Material	Lens Color
LG-05PD4D94K-003B-B-T	Silicon	Black

#### **Notes:**

- 1. All dimensions are in millimeters.
- 2. Tolerance is  $\pm 0.20$ mm unless otherwise noted.
- 3. Protruded resin under flange is 1.0mm max.
- 4. Lead spacing is measured where the leads emerge from the package.
- 5. Specifications are subject to change without notice.

Part No. LG-05PD4D94K-003B-B-T	Page	2 of 8
--------------------------------	------	--------



#### LIGHT ELECTRONICS CO., LTD.



#### Absolute Maximum Ratings at Ta=25℃

Parameter	MAX.	Unit
Power Dissipation	150	mW
Reverse Voltage	30	V
Electrostatic Discharge (HBM)*3	8000	V
Operating Temperature	-40°C to +85°C	
Storage Temperature	-40°C to + 100°C	
IR Reflow Temperature	245°C for 30 seconds	

#### 1. Storage:

The storage ambient for the LEDs should not exceed 30°C temperature or 70% relative humidity. It is recommended that LEDs out of their original packaging are used within three months.

For extended storage out of their original packaging, it is recommended that the LEDs be stored in a sealed container with appropriate desiccant or in desiccators with nitrogen ambient.

#### 2. Precautions in handling:

- When soldering, leave 2mm of minimum clearance from the resin to the soldering point.
- Dipping the resin to solder must be avoided.
- Correcting the soldered position after soldering must be avoided.
- In soldering, do not apply any stress to the lead frame particularly when heated.
- When forming a lead, make sure not to apply any stress inside the resin.
- Lead forming must be done before soldering.
- It is necessary to cut the lead frame at normal temperature.

#### 3. Caution in ESD:

Static Electricity and surge damages the LED. It is recommend to use a wrist band or anti-electrostatic glove when handling the LED. All devices, equipment and machinery must be properly grounded.

Part No.	LG-05PD4D94K-003B-B-T	Page	3 of 8
rart No.	LG-V3FD4D34A-VV3D-D-1	rage	3 01 8



## LIGHT ELECTRONICS CO., LTD.



#### Electrical Optical Characteristics at Ta=25°C

PARAMETER	SYMBOL	MIN.	TYP.	MAX.	UNITS	TEST CONDITIONS
Range Of Spectral Bandwidth	λ <sub>0.5</sub>	840		1100	nm	
Reverse Light Current	$I_L$	60	71	85	μΑ	$V_R=5V$ $Ee=1mW/cm^2$ $\lambda p=940nm$
Reverse Dark Current	$I_D$			100	nA	$V_R$ =10V Ee=0mW/cm <sup>2</sup>
Reverse Voltage	$V_{(R)}$	30			V	$I_R=100\mu A$
Forward Voltage	$V_{\mathrm{F}}$			1.5	V	I <sub>F</sub> =10mA
Viewing Angle	$2\theta_{1/2}$	35	40	45	Deg.	(Note 1)
Rise Time/ Fall Time	tr/tf		50		ns	V <sub>R</sub> =10V RL=1kΩ
Total Capacitance	$C_{T}$		25		pF	$V_{R}$ =5 $V$ Ee=0mW/cm <sup>2</sup> f=1.0MHz

#### Note:

- 1.  $\theta_{1/2}$  is the off-axis angle at which the Reverse Light Current is half the axial Reverse Light Current.
- 2. The  $I_L$  guarantee should be added  $\pm 15\%$  tolerance.

### **Infrared Photo Diode Specification**

●Commodity: Infrared Photo diode

●Intensity Bin Limits (VR=5V, Ee=1mW/cm², λp=940nm)

BIN CODE	Min.(uA)	Max.(uA)
6	60	71
7	71	85

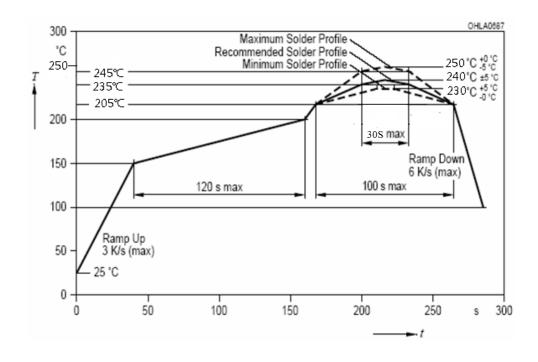
**Note**: The IL guarantee should be added  $\pm 15\%$  tolerance.

Part No. LG-05PD4D94K-003B-B-T	Page	4 of 8
--------------------------------	------	--------





#### **Suggest IR Reflow Condition For Lead Free:**

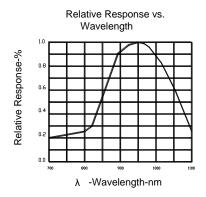


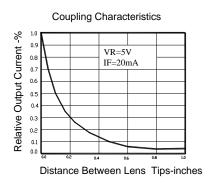


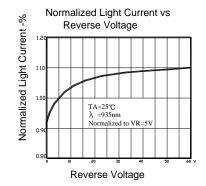
## LIGHT ELECTRONICS CO., LTD.

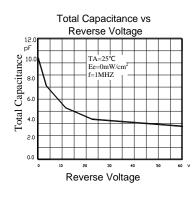


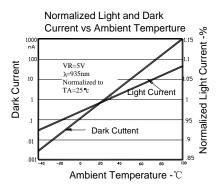
# Typical Electrical / Optical Characteristics Curves (25℃ Ambient Temperature Unless Otherwise Noted)

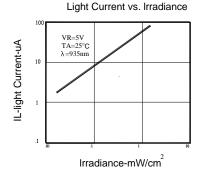


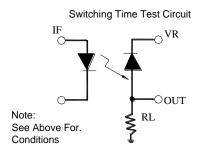


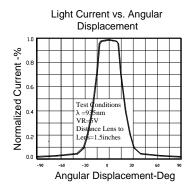










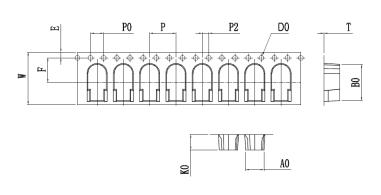


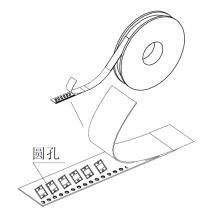




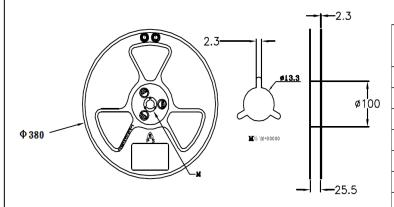
## Package

## **Package Dimensions**









Item	Specification			
Item	Minmum	Maximum		
W	15.97	16.3		
Р	7.9	8.1		
E	1.65	1.85		
F	7.4	7.6		
D	1.5	1.6		
PO	3.9	4.1		
P0x10	39.8	40.2		
P2	1.9	2.1		
A0	5.2	5.4		
В0	10.6	10.8		
КО	4.8	5.0		

#### **Notes:**

- 1.All dimensions in millimeters.
- 2.All dimensions meet EIA-481-C requirements.
- 3. Cover tape by a heat sealing manner.

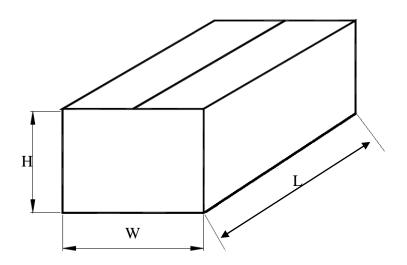
Part No. LG-05	5PD4D94K-003B-B-T	Page	7 of 8
----------------	-------------------	------	--------



## Package Spec:

# 1.1500pcs per reel.

15 reel per carton/Total 22500pcs per carton.



Itam	Specification			
Item	minmum	Maximum		
L	465	475		
W	405	415		
Н	405	415		

Part No. LG-05PD4D94K-003B-B-T	Page	8 of 8
--------------------------------	------	--------